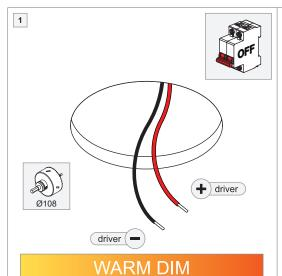
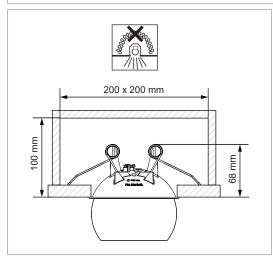
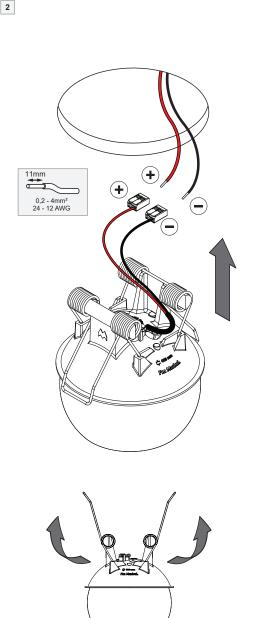
142224XX

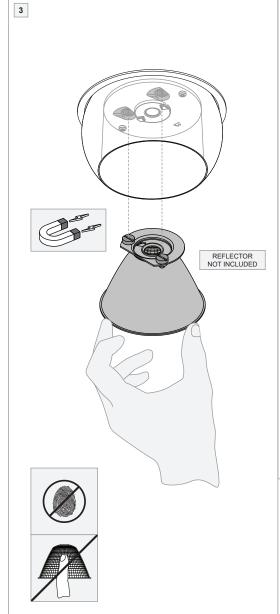


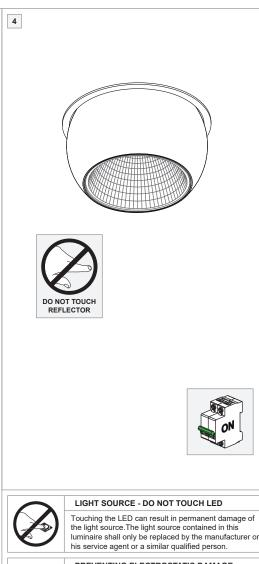
ELECTRICAL SPECS LED-FIXTURE			
Drive Current (mA)	Forward Voltage		Power
	min (Vf)	max (Vf)	(W)
350	30,6	37	11,8
• RED		BLACK	

For serial connection, respect polarity! Not suited for connection to mains voltage. Combine with a Modular LED-driver.









luminaire shall only be replaced by the manufacturer or his service agent or a similar qualified person.



PREVENTING ELECTROSTATIC DAMAGE

A discharge of static electricity may damage sensitive components. Therefore do not touch the LED nor the stripped parts of the wires with bare hands. Always be properly insulated by using ESD gloves.



For latest version of driver matrix and available accessories check www.supermodular.com or connect with your sales contact.















