


ENVIRONMENTAL PRODUCT DECLARATION

IN ACCORDANCE WITH EN 15804+A2 & ISO 14025 / ISO 21930

Chival Wall Up/Down 292 2x LED 3000K DALI/Push-Dim DI Grey White Structure Modular Lighting Instruments



EPD HUB Publishing date 2024-02-01





GENERAL INFORMATION

MANUFACTURER

| Manufacturer | Modular Lighting Instruments |
|-----------------|---|
| Address | Armoedestraat 71 - 8800 Roeselare - BELGIUM |
| Contact details | sustainability@supermodular.com |
| Website | www.supermodular.com |

EPD STANDARDS, SCOPE AND VERIFICATION

| Program operator | EPD Hub, hub@epdhub.com |
|--------------------|--|
| Reference standard | EN 15804+A2:2019 and ISO 14025 |
| PCR | EPD Hub Core PCR version 1.0, 1 Feb 2022 |
| Sector | Electrical product |
| Category of EPD | Pre-verified EPD |
| Scope of the EPD | Cradle to gate with options, A4-B7, and modules C1-C4, D |
| EPD author | Sustainability Signify |
| EPD verification | Independent verification of this EPD and data, according to ISO 14025: ☑ Internal certification □External verification |

The manufacturer has the sole ownership, liability, and responsibility for the EPD. EPDs within the same product category but from different programs may not be comparable. EPDs of lighting products may not be comparable if they do not comply with EN 15804 and if they are not compared in a lighting context.



PRODUCT Chival Wall Up/Down 292 2x Product name LED 3000K DALI/Push-Dim DI Additional labels Grey White Structure Product reference 915006292267 **Place of production** Belgium Period for data 2024 Averaging in EPD No averaging Variation in GWP-fossil for A1-A3 Not applicable

ENVIRONMENTAL DATA SUMMARY

| Declared unit | 1 unit of 713 lumens over 50,000 hours |
|---------------------------------|--|
| Declared unit mass | 0.394 kg |
| GWP-fossil, A1-A3 (kgCO2e) | 1.04E+01 |
| GWP-total, A1-A3 (kgCO2e) | 1.02E+01 |
| Secondary material, inputs (%) | 18.6 |
| Secondary material, outputs (%) | 51.9 |
| Total energy use, A1-A3 (kWh) | 38.9 |
| Total water use, A1-A3 (m3e) | 8.82E-02 |



PRODUCT AND MANUFACTURER

ABOUT THE MANUFACTURER

Belgian architectural lighting since 1980.

Creating beautifully crafted products that break the boundaries of technical limitations. Our ambition since the start. Over the years, we have built the reputation of being innovators and pioneers in the architectural lighting world. Today, staying true to our core values, we continue offering a full portfolio to challenge your thinking..

For more information, please visit: <u>www.supermodular.com</u>

PRODUCT DESCRIPTION

Formed by one single, pleated plate, Chival shows elements of sharp design and refined craftsmanship. Its up and down vertical light is a natural continuation of the shape, which was inspired by medieval coats of arms. Alone, Chival is beautiful and timeless. Try two or more, and you'll see a conversation of shadow, light and patterns taking shape.

For more information, please visit:

<u>Chival Wall | Chival | Architectural lighting | Modular Lighting Instruments</u> (supermodular.com)



PRODUCT RAW MATERIAL MAIN COMPOSITION

| Raw material category | Amount, mass- % | Material origin |
|-----------------------|-----------------|-----------------|
| Metals | 75.053 | NAM , APAC , EU |
| Minerals | 0.001 | АРАС |
| Fossil materials | 24.945 | NAM , APAC , EU |
| Bio-based materials | 0 | Not applicable |

BIOGENIC CARBON CONTENT

Product's biogenic carbon content at the factory gate

| Biogenic carbon content in product, kg C | 0 |
|--|--------|
| Biogenic carbon content in packaging, kg C | 0.0378 |

FUNCTIONAL UNIT AND SERVICE LIFE

| Declared unit | 1 Product |
|------------------------|------------------------------|
| Mass per declared unit | 0.394 kg |
| Functional unit | 50,000 hours |
| Reference service life | 713 lumens over 50,000 hours |

SUBSTANCES, REACH - VERY HIGH CONCERN

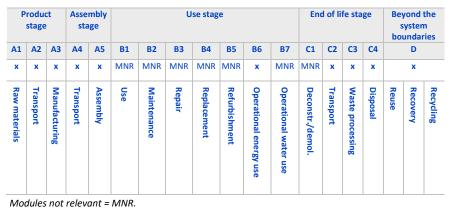
The product does not contain any REACH SVHC substances in amounts greater than 0.1 % (1000 ppm).



PRODUCT LIFE-CYCLE

SYSTEM BOUNDARY

This EPD covers the life-cycle modules listed in the following table.



MANUFACTURING AND PACKAGING (A1-A3)

The environmental impacts considered for the product stage cover the manufacturing of raw materials used in the production as well as packaging materials and other ancillary materials. Also, electricity, and waste formed in the production processes at the manufacturing facilities are included in this stage.

The product is made of metals, plastics, and electronic components. All components are transported to the production facility, where the main manufacturing processes primarily are associated with assembly. The finished product is packaged with polyethylene, cardboard, and/or paper as packaging material before being sent to customers. Manufacturing loss, ancillaries and wastes are calculated according to the data that each manufacturing site is sharing with Modular. The total annual amount of waste in kg is allocated to the total annual production in kg at the specific manufacturing site responsible for the production of the studied product. Thus, it is possible to allocate it according to the weight of the product

analysed in this study. Some of the wastes are due to ancillary material ING used during manufacturing while the rest is due to material losses.

MODULAR

TRANSPORT AND ASSEMBLY (A4-A5)

Transport distances were calculated on the base of the supplier location and manufacturing location and then made a cumulative group choosing the conservative scenario. Environmental impacts from installation include waste packaging materials (A5). The impacts of energy consumption and the used ancillary materials during installation are considered negligible.

PRODUCT USE AND MAINTENANCE (B1-B7)

During the use phase, the product consumes electricity from Europe's or the rest of the world's electricity grid mix (B6). The total power consumption of the reference product is calculated as follows: Wattage x Reference lifetime = kWh consumed throughout the entire use phase B6.

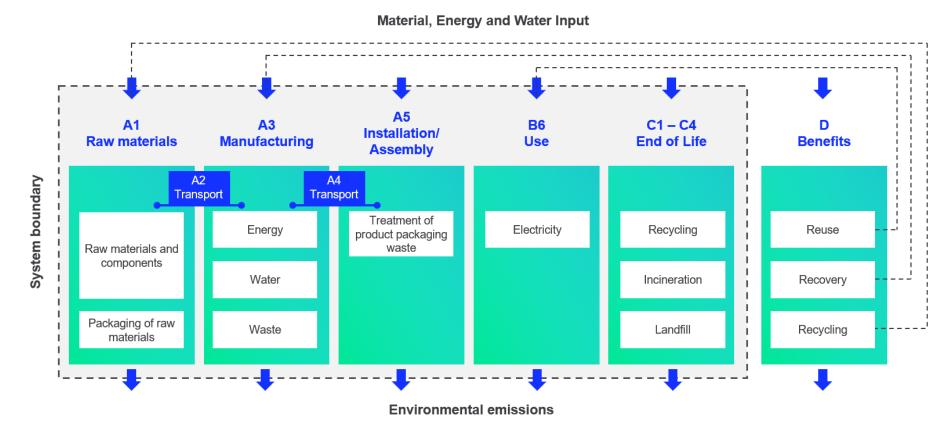
PRODUCT END OF LIFE (C1-C4, D)

Consumption of energy and natural resources in demolition process is assumed to be negligible. It is assumed that the waste is collected separately and transported to the waste treatment centre. Transportation distance to treatment is assumed as 150 km and the transportation method is assumed to be lorry (C2). According to EN 50693:2019, the sequence of treatment operations occurring to the product shall include de-pollution, fractions separation and preparation (dismantling, crushing, shredding, sorting), recycling, other material recovery, energy recovery and disposal. In this study, the default values from table G.4 of EN 50693 is used for treating materials in different waste treatment methods. Due to the material and energy recovery potential of parts in the lighting system, the end-of-life product is converted into recycled raw materials, while the energy recovered from incineration displaces electricity and heat production (D). The benefits and loads of incineration and recycling are included in Module D.





SYSTEM BOUNDARY





LIFE-CYCLE ASSESSMENT

CUT-OFF CRITERIA

The study does not exclude any modules or processes which are stated mandatory in the reference standard and the applied PCR. The study does not exclude any hazardous materials or substances. The study includes all major raw material and energy consumption. All inputs and outputs of the unit processes, for which data is available for, are included in the calculation. There is no neglected unit process more than 1% of total mass or energy flows. The module specific total neglected input and output flows also do not exceed 5% of energy usage or mass.

ALLOCATION, ESTIMATES AND ASSUMPTIONS

Allocation is required if some material, energy, and waste data cannot be measured separately for the product under investigation. All allocations are done as per the reference standards and the applied PCR. In this study, ancillary materials, energy & water consumption, material loss and waste generation at the manufacturing site are attributed to the bill of materials of the products, therefore, they are allocated by partitioning the quantities on the base of the total production in kg throughout the year. Thus, allocation has been done in the following ways:

| | | , , , |
|--------------------------------|-----------------------------|---------------------------|
| | | MODULAR |
| Data type | Allocation | LIGHTING — INSTRUMENTS |
| Raw materials | No allocation | |
| Packaging materials | No allocation | |
| Ancillary materials | Allocated by mass or volume | |
| Manufacturing energy and waste | Allocated by mass or volume | |
| | | |

This EPD is created with a most conservative scenario in A1-A3 in terms of material composition.

AVERAGES AND VARIABILITY

| Type of average | No averaging |
|-----------------------------------|----------------|
| Averaging method | Not applicable |
| Variation in GWP-fossil for A1-A3 | Not applicable |

This EPD is product and factory specific and does not contain average calculations. It is created with a most conservative scenario in A1-A3 in terms of material composition.

LCA SOFTWARE AND BIBLIOGRAPHY

This EPD has been created using One Click LCA EPD Generator. The LCA and EPD have been prepared according to the reference standards and ISO 14040/14044. EcoInvent 3.8 database was used as the source of environmental data.





ENVIRONMENTAL IMPACT DATA

CORE ENVIRONMENTAL IMPACT INDICATORS - EN 15804+A2, PEF

| | 1 | | 1 | | | | | 1 | | 1 | | | 1 | | | | | | |
|-------------------------------------|------------|-----------|----------|-----------|-----------|----------|----------|-----|-----|-----|-----|-----|----------|-----|-----|----------|----------|----------|-----------|
| Impact category | Unit | A1 | A2 | A3 | A1-A3 | A4 | A5 | B1 | B2 | B3 | B4 | B5 | B6 | B7 | C1 | C2 | C3 | C4 | D |
| GWP – total ¹⁾ | kg CO₂e | 8.92E+00 | 9.21E-02 | 1.17E+00 | 1.02E+01 | 9.18E-02 | 1.41E-01 | MNR | MNR | MNR | MNR | MNR | 2.30E+02 | MNR | MNR | 6.79E-03 | 4.90E-02 | 4.94E-02 | -2.95E+00 |
| GWP – fossil | kg CO₂e | 8.96E+00 | 9.21E-02 | 1.30E+00 | 1.04E+01 | 9.18E-02 | 3.84E-03 | MNR | MNR | MNR | MNR | MNR | 2.29E+02 | MNR | MNR | 6.78E-03 | 4.90E-02 | 4.94E-02 | -2.95E+00 |
| GWP – biogenic | kg CO₂e | -4.84E-02 | 0.00E+00 | -1.37E-01 | -1.85E-01 | 3.55E-05 | 1.37E-01 | MNR | MNR | MNR | MNR | MNR | 0.00E+00 | MNR | MNR | 0.00E+00 | 0.00E+00 | 0.00E+00 | -5.03E-04 |
| GWP – LULUC | kg CO₂e | 1.48E-02 | 5.22E-05 | 2.00E-03 | 1.69E-02 | 3.39E-05 | 1.31E-06 | MNR | MNR | MNR | MNR | MNR | 5.36E-01 | MNR | MNR | 2.50E-06 | 1.53E-05 | 4.42E-06 | -3.36E-04 |
| Ozone depletion pot. | kg CFC-11e | 3.99E-07 | 1.96E-08 | 1.33E-07 | 5.52E-07 | 2.11E-08 | 3.61E-10 | MNR | MNR | MNR | MNR | MNR | 1.16E-05 | MNR | MNR | 1.56E-09 | 8.08E-10 | 5.84E-10 | -8.15E-08 |
| Acidification potential | mol H⁺e | 7.13E-02 | 1.82E-03 | 5.20E-03 | 7.83E-02 | 3.89E-04 | 2.92E-05 | MNR | MNR | MNR | MNR | MNR | 1.31E+00 | MNR | MNR | 2.87E-05 | 9.40E-05 | 2.55E-05 | -3.69E-02 |
| EP-freshwater ²⁾ | kg Pe | 5.47E-04 | 5.19E-07 | 3.69E-05 | 5.84E-04 | 7.51E-07 | 3.83E-08 | MNR | MNR | MNR | MNR | MNR | 2.43E-02 | MNR | MNR | 5.55E-08 | 4.74E-07 | 7.62E-08 | -2.02E-04 |
| EP-marine | kg Ne | 9.71E-03 | 4.57E-04 | 1.06E-03 | 1.12E-02 | 1.15E-04 | 1.26E-05 | MNR | MNR | MNR | MNR | MNR | 1.74E-01 | MNR | MNR | 8.54E-06 | 2.10E-05 | 1.63E-05 | -3.47E-03 |
| EP-terrestrial | mol Ne | 1.16E-01 | 5.08E-03 | 9.94E-03 | 1.31E-01 | 1.27E-03 | 1.30E-04 | MNR | MNR | MNR | MNR | MNR | 1.98E+00 | MNR | MNR | 9.42E-05 | 2.38E-04 | 9.18E-05 | -4.10E-02 |
| POCP ("smog") ³⁾ | kg NMVOCe | 3.37E-02 | 1.35E-03 | 3.51E-03 | 3.85E-02 | 4.08E-04 | 3.24E-05 | MNR | MNR | MNR | MNR | MNR | 5.41E-01 | MNR | MNR | 3.01E-05 | 6.31E-05 | 2.73E-05 | -1.19E-02 |
| ADP-minerals & metals ⁴⁾ | kg Sbe | 6.71E-04 | 1.67E-07 | 4.23E-05 | 7.14E-04 | 2.15E-07 | 1.17E-08 | MNR | MNR | MNR | MNR | MNR | 2.14E-03 | MNR | MNR | 1.59E-08 | 6.73E-07 | 1.05E-08 | -2.62E-04 |
| ADP-fossil resources | MJ | 9.66E+01 | 1.26E+00 | 1.91E+01 | 1.17E+02 | 1.38E+00 | 2.89E-02 | MNR | MNR | MNR | MNR | MNR | 4.88E+03 | MNR | MNR | 1.02E-01 | 1.27E-01 | 5.31E-02 | -2.89E+01 |
| Water use ⁵⁾ | m³e depr. | 2.99E+00 | 4.67E-03 | 6.96E-01 | 3.69E+00 | 6.17E-03 | 6.61E-03 | MNR | MNR | MNR | MNR | MNR | 1.33E+02 | MNR | MNR | 4.56E-04 | 3.78E-03 | 3.31E-03 | -2.29E-01 |

1) GWP = Global Warming Potential; 2) EP = Eutrophication potential. Required characterisation method and data are in kg P-eq. Multiply by 3,07 to get PO4e; 3) POCP = Photochemical ozone formation; 4) ADP = Abiotic depletion potential; 5) EN 15804+A2 disclaimer for Abiotic depletion and Water use and optional indicators except Particulate matter and Ionizing radiation, human health. The results of these environmental impact indicators shall be used with care as the uncertainties on these results are high or as there is limited experience with the indicator.

ADDITIONAL (OPTIONAL) ENVIRONMENTAL IMPACT INDICATORS - EN 15804+A2, PEF

| Impact category | Unit | A1 | A2 | A3 | A1-A3 | A4 | A5 | B1 | B2 | B3 | B4 | B5 | B6 | B7 | C1 | C2 | C3 | C4 | D |
|----------------------------------|-----------|----------|----------|----------|----------|----------|----------|-----|-----|-----|-----|-----|----------|-----|-----|----------|----------|----------|-----------|
| Particulate matter | Incidence | 6.78E-07 | 6.35E-09 | 4.95E-08 | 7.34E-07 | 1.06E-08 | 2.69E-10 | MNR | MNR | MNR | MNR | MNR | 4.30E-06 | MNR | MNR | 7.82E-10 | 1.07E-09 | 4.35E-10 | -1.69E-07 |
| Ionizing radiation ⁶⁾ | kBq U235e | 4.44E-01 | 5.89E-03 | 4.53E-02 | 4.95E-01 | 6.56E-03 | 1.02E-04 | MNR | MNR | MNR | MNR | MNR | 1.32E+02 | MNR | MNR | 4.85E-04 | 1.02E-03 | 2.61E-04 | -1.74E-01 |
| Ecotoxicity (freshwater) | CTUe | 4.70E+02 | 9.62E-01 | 3.25E+01 | 5.04E+02 | 1.24E+00 | 1.82E-01 | MNR | MNR | MNR | MNR | MNR | 3.32E+03 | MNR | MNR | 9.16E-02 | 5.28E-01 | 1.97E+01 | -1.08E+02 |
| Human toxicity, cancer | CTUh | 1.52E-08 | 4.41E-11 | 8.23E-10 | 1.61E-08 | 3.05E-11 | 9.57E-12 | MNR | MNR | MNR | MNR | MNR | 1.09E-07 | MNR | MNR | 2.25E-12 | 1.55E-11 | 2.45E-10 | -1.10E-09 |
| Human tox. non-cancer | CTUh | 4.14E-07 | 8.11E-10 | 3.03E-08 | 4.45E-07 | 1.23E-09 | 3.91E-10 | MNR | MNR | MNR | MNR | MNR | 3.57E-06 | MNR | MNR | 9.07E-11 | 6.79E-10 | 1.49E-08 | -1.96E-07 |
| SQP ⁷⁾ | - | 3.42E+01 | 8.04E-01 | 9.11E+00 | 4.41E+01 | 1.59E+00 | 1.65E-02 | MNR | MNR | MNR | MNR | MNR | 8.82E+02 | MNR | MNR | 1.17E-01 | 1.46E-01 | 9.02E-02 | -7.86E+00 |

6) EN 15804+A2 disclaimer for lonizing radiation, human health. This impact category deals mainly with the eventual impact of low dose ionizing radiation on human health of the nuclear fuel cycle. It does not consider effects due to possible nuclear accidents, occupational exposure nor due to radioactive waste disposal in underground facilities. Potential ionizing radiation from the soil, from radon and from some construction materials is also not measured by this indicator; 7) SQP = Land use related impacts/soil quality.



Classified



USE OF NATURAL RESOURCES

| Impact category | Unit | A1 | A2 | A3 | A1-A3 | A4 | A5 | B1 | B2 | B3 | B4 | B5 | B6 | B7 | C1 | C2 | СЗ | C4 | D |
|------------------------------------|----------------|----------|----------|----------|----------|----------|-----------|-----|-----|-----|-----|-----|----------|-----|-----|----------|-----------|-----------|-----------|
| Renew. PER as energy ⁸⁾ | MJ | 8.90E+00 | 1.14E-02 | 1.63E+01 | 2.53E+01 | 1.55E-02 | 8.93E-04 | MNR | MNR | MNR | MNR | MNR | 9.93E+02 | MNR | MNR | 1.15E-03 | 1.72E-02 | 1.91E-03 | -5.26E-01 |
| Renew. PER as material | MJ | 4.50E-01 | 0.00E+00 | 1.23E+00 | 1.68E+00 | 0.00E+00 | -1.23E+00 | MNR | MNR | MNR | MNR | MNR | 0.00E+00 | MNR | MNR | 0.00E+00 | 0.00E+00 | 0.00E+00 | 0.00E+00 |
| Total use of renew. PER | MJ | 9.35E+00 | 1.14E-02 | 1.76E+01 | 2.69E+01 | 1.55E-02 | -1.23E+00 | MNR | MNR | MNR | MNR | MNR | 9.93E+02 | MNR | MNR | 1.15E-03 | 1.72E-02 | 1.91E-03 | -5.26E-01 |
| Non-re. PER as energy | MJ | 9.45E+01 | 1.26E+00 | 1.89E+01 | 1.15E+02 | 1.38E+00 | 2.89E-02 | MNR | MNR | MNR | MNR | MNR | 4.87E+03 | MNR | MNR | 1.02E-01 | 1.27E-01 | 5.31E-02 | -2.89E+01 |
| Non-re. PER as material | MJ | 2.06E+00 | 0.00E+00 | 1.65E-02 | 2.08E+00 | 0.00E+00 | -1.65E-02 | MNR | MNR | MNR | MNR | MNR | 0.00E+00 | MNR | MNR | 0.00E+00 | -4.74E-01 | -4.74E-01 | 0.00E+00 |
| Total use of non-re. PER | MJ | 9.66E+01 | 1.26E+00 | 1.89E+01 | 1.17E+02 | 1.38E+00 | 1.24E-02 | MNR | MNR | MNR | MNR | MNR | 4.87E+03 | MNR | MNR | 1.02E-01 | -3.47E-01 | -4.21E-01 | -2.89E+01 |
| Secondary materials | kg | 7.31E-02 | 4.63E-04 | 8.41E-02 | 1.58E-01 | 3.83E-04 | 3.37E-05 | MNR | MNR | MNR | MNR | MNR | 5.02E-01 | MNR | MNR | 2.83E-05 | 8.74E-05 | 1.46E-04 | 1.32E-01 |
| Renew. secondary fuels | MJ | 3.56E-03 | 2.52E-06 | 5.60E-03 | 9.16E-03 | 3.86E-06 | 5.02E-07 | MNR | MNR | MNR | MNR | MNR | 4.07E-03 | MNR | MNR | 2.85E-07 | 6.21E-06 | 9.84E-07 | -1.31E-04 |
| Non-ren. secondary fuels | MJ | 0.00E+00 | 0.00E+00 | 0.00E+00 | 0.00E+00 | 0.00E+00 | 0.00E+00 | MNR | MNR | MNR | MNR | MNR | 0.00E+00 | MNR | MNR | 0.00E+00 | 0.00E+00 | 0.00E+00 | 0.00E+00 |
| Use of net fresh water | m ³ | 7.14E-02 | 1.21E-04 | 1.67E-02 | 8.82E-02 | 1.79E-04 | 9.76E-05 | MNR | MNR | MNR | MNR | MNR | 4.20E+00 | MNR | MNR | 1.32E-05 | 1.21E-04 | 5.50E-05 | -1.16E-02 |

8) PER = Primary energy resources.

END OF LIFE – WASTE

| Impact category | Unit | A1 | A2 | A3 | A1-A3 | A4 | A5 | B1 | B2 | B3 | B4 | B5 | B6 | B7 | C1 | C2 | С3 | C4 | D |
|---------------------|------|----------|----------|----------|----------|----------|----------|-----|-----|-----|-----|-----|----------|-----|-----|----------|----------|----------|-----------|
| Hazardous waste | kg | 1.61E+00 | 1.69E-03 | 6.43E-02 | 1.67E+00 | 1.83E-03 | 7.57E-04 | MNR | MNR | MNR | MNR | MNR | 1.75E+01 | MNR | MNR | 1.35E-04 | 8.76E-04 | 9.52E-03 | -4.70E-01 |
| Non-hazardous waste | kg | 1.70E+01 | 2.06E-02 | 1.24E+00 | 1.83E+01 | 3.00E-02 | 7.61E-02 | MNR | MNR | MNR | MNR | MNR | 1.11E+03 | MNR | MNR | 2.22E-03 | 3.90E-02 | 1.63E-01 | -1.09E+01 |
| Radioactive waste | kg | 1.85E-04 | 8.66E-06 | 1.94E-05 | 2.13E-04 | 9.22E-06 | 5.80E-08 | MNR | MNR | MNR | MNR | MNR | 3.55E-02 | MNR | MNR | 6.82E-07 | 4.53E-07 | 0.00E+00 | -6.43E-05 |

END OF LIFE – OUTPUT FLOWS

| Impact category | Unit | A1 | A2 | A3 | A1-A3 | A4 | A5 | B1 | B2 | B3 | B4 | B5 | B6 | B7 | C1 | C2 | СЗ | C4 | D |
|--------------------------|------|----------|----------|----------|----------|----------|----------|-----|-----|-----|-----|-----|----------|-----|-----|----------|----------|----------|----------|
| Components for re-use | kg | 0.00E+00 | 0.00E+00 | 0.00E+00 | 0.00E+00 | 0.00E+00 | 0.00E+00 | MNR | MNR | MNR | MNR | MNR | 0.00E+00 | MNR | MNR | 0.00E+00 | 0.00E+00 | 0.00E+00 | 0.00E+00 |
| Materials for recycling | kg | 0.00E+00 | 0.00E+00 | 0.00E+00 | 0.00E+00 | 0.00E+00 | 0.00E+00 | MNR | MNR | MNR | MNR | MNR | 0.00E+00 | MNR | MNR | 0.00E+00 | 2.04E-01 | 0.00E+00 | 0.00E+00 |
| Materials for energy rec | kg | 0.00E+00 | 0.00E+00 | 0.00E+00 | 0.00E+00 | 0.00E+00 | 0.00E+00 | MNR | MNR | MNR | MNR | MNR | 0.00E+00 | MNR | MNR | 0.00E+00 | 0.00E+00 | 0.00E+00 | 0.00E+00 |
| Exported energy | MJ | 0.00E+00 | 0.00E+00 | 6.85E-02 | 6.85E-02 | 0.00E+00 | 0.00E+00 | MNR | MNR | MNR | MNR | MNR | 0.00E+00 | MNR | MNR | 0.00E+00 | 3.63E-01 | 0.00E+00 | 0.00E+00 |



Classified



ENVIRONMENTAL IMPACTS – EN 15804+A1, CML / ISO 21930

| Impact category | Unit | A1 | A2 | A3 | A1-A3 | A4 | A5 | B1 | B2 | B3 | B4 | B5 | B6 | B7 | C1 | C2 | C3 | C4 | D |
|----------------------|------------------------------------|----------|----------|----------|----------|----------|----------|-----|-----|-----|-----|-----|----------|-----|-----|----------|----------|----------|-----------|
| Global Warming Pot. | kg CO₂e | 8.69E+00 | 9.13E-02 | 1.29E+00 | 1.01E+01 | 9.08E-02 | 3.66E-03 | MNR | MNR | MNR | MNR | MNR | 2.27E+02 | MNR | MNR | 6.71E-03 | 4.87E-02 | 4.80E-02 | -2.89E+00 |
| Ozone depletion Pot. | kg CFC-11e | 3.54E-07 | 1.55E-08 | 1.15E-07 | 4.84E-07 | 1.67E-08 | 3.13E-10 | MNR | MNR | MNR | MNR | MNR | 1.01E-05 | MNR | MNR | 1.24E-09 | 6.65E-10 | 4.71E-10 | -6.93E-08 |
| Acidification | kg SO₂e | 5.98E-02 | 1.45E-03 | 4.29E-03 | 6.55E-02 | 3.02E-04 | 2.12E-05 | MNR | MNR | MNR | MNR | MNR | 1.11E+00 | MNR | MNR | 2.23E-05 | 7.55E-05 | 1.94E-05 | -3.20E-02 |
| Eutrophication | kg PO ₄ ³ e | 2.00E-02 | 1.78E-04 | 1.63E-03 | 2.18E-02 | 6.88E-05 | 1.61E-05 | MNR | MNR | MNR | MNR | MNR | 8.55E-01 | MNR | MNR | 5.08E-06 | 2.88E-05 | 4.33E-04 | -8.40E-03 |
| POCP ("smog") | kg C ₂ H ₄ e | 4.02E-03 | 3.92E-05 | 2.92E-04 | 4.35E-03 | 1.18E-05 | 6.43E-07 | MNR | MNR | MNR | MNR | MNR | 4.54E-02 | MNR | MNR | 8.71E-07 | 2.85E-06 | 2.00E-06 | -1.51E-03 |
| ADP-elements | kg Sbe | 6.68E-04 | 1.63E-07 | 4.22E-05 | 7.10E-04 | 2.08E-07 | 9.22E-09 | MNR | MNR | MNR | MNR | MNR | 2.14E-03 | MNR | MNR | 1.54E-08 | 6.72E-07 | 9.57E-09 | -2.61E-04 |
| ADP-fossil | MJ | 9.62E+01 | 1.26E+00 | 1.90E+01 | 1.16E+02 | 1.38E+00 | 2.89E-02 | MNR | MNR | MNR | MNR | MNR | 4.87E+03 | MNR | MNR | 1.02E-01 | 1.27E-01 | 5.31E-02 | -2.89E+01 |



Classified



APPENDIX (EPD HUB ALIGNED)

This section represents the scaling method for the **B6 module**, following the PEP EcoPassport PSR for luminaries (PSR-0014-ed2.0-EN-2023 07 13). The GWP results were scaled from a reference variant of a product family, based on various light management scenarios and power inputs of the luminaires within the same product familiy

To calculate the Scaled Impact (*SI*), we have followed the below methods:

1. Calculate the power scaling factor (PSF), which is the ratio of the power input of the variant in questions *P*_{in} and the power input of the base variant *P*_{base}.

$$PSF = \frac{P_{in}}{P_{base}}$$

2. Calculate the Total Scaling factor by multiplying the PSF by the control scaling factor (CSF), where the CSF is determined according the relevant control factor scenario (e.g. if the luminaire has a presence detection system). The presented controls factors values in Table A1 are based on BS EN 15193-1:2017. Please refer to this publication or contact Modular directly for more information.

$$TSF = PSF * CSF$$

| Scenario | Abbrev. | CSF |
|--|---------|------|
| No control | NC | 1 |
| Daylight dependency factor | DD | 0.75 |
| Presence sensing | PS | 0.75 |
| Daylight dependency and presence sensing | DD+PS | 0.55 |

3. Lastly, the GWP of the base variant is then scaled by the TSF.

Scaled Impact =
$$GWP_{case} * TSF$$





Table A2 Scaled GWP per scaling factor (EPD Hub aligned)

| Configuration | Flux [lm] | Power [W] | Efficacy | PSF | | Total Scalin | Scaled Impacts (GWP100 B6 - kg CO2eq.) | | | | | |
|---|-------------|-----------|----------|-------|-------|--------------|--|-------|-------|-------|-------|-------|
| coninguration | Flux [iiii] | Power[w] | [lm/W] | PSP | NC | DD | PS | DD+PS | NC | DD | PS | DD+PS |
| Chival Wall Up/Down 292 2x LED 2700K Trailing Edge DI Grey White Structure | 713.0 | 11.6 | 61.5 | 1.0 | 1.0 | 0.75 | 0.75 | 0.55 | 230.0 | 172.5 | 172.5 | 126.5 |
| Chival Wall Up/Down 292 2x LED 3000K Trailing Edge DI Grey White Structure | 713.0 | 11.6 | 61.5 | 1.0 | 1.0 | 0.75 | 0.75 | 0.55 | 230.0 | 172.5 | 172.5 | 126.5 |
| Chival Wall Up/Down 292 2x LED 1800-3000K WD Trailing Edge DI Grey White Structure | 482.0 | 10.6 | 45.5 | 0.914 | 0.914 | 0.685 | 0.685 | 0.503 | 210.2 | 157.6 | 157.6 | 115.7 |
| Chival Wall Up/Down 292 2x LED 2700K DALI/Push-Dim DI Grey White Structure | 713.0 | 11.6 | 61.5 | 1.0 | 1.0 | 0.75 | 0.75 | 0.55 | 230.0 | 172.5 | 172.5 | 126.5 |
| Chival Wall Up/Down 292 2x LED 3000K DALI/Push-Dim DI Grey White Structure | 713.0 | 11.6 | 61.5 | 1.0 | 1.0 | 0.75 | 0.75 | 0.55 | 230.0 | 172.5 | 172.5 | 126.5 |
| Chival Wall Up/Down 292 2x LED 1800-3000K WD DALI/Push-Dim DI Grey White Structure | 482.0 | 10.6 | 45.5 | 0.914 | 0.914 | 0.685 | 0.685 | 0.503 | 210.2 | 157.6 | 157.6 | 115.7 |

* Note that if the product is non-dimmable, only the values for "NC (No Control)" are valid; if the driver type is PSU, only the values for "NC (No Control)" and "PS (presence sensing)" for are valid.



EPD Hut



APPENDIX (PEP ECOPASSPORT ALIGNED)

This section represents the scaling method for the **B6 module**, following the PEP EcoPassport PSR for luminaries (PSR-0014-ed2.0-EN-2023 07 13). The GWP results were scaled from a reference variant of a product family, based on various light management functions, the lumen output (*O*_{lum}) and reference service life (*RSL*) of each product within the same product family.

To calculate the Scaled Impact (*SI*_{pep}), we have followed the below methods:

1. Calculate the power scaling factor (PSF), which is the ratio of the power input of the variant in questions *P*_{in} and the power input of the base variant *P*_{base}.

$$PSF = \frac{P_{in}}{P_{base}}$$

 Using this scaled GWP, we then can apply the PEP Ecopassport method for calculating the environmental impact of the functional unit for a luminary (1000 lumens over 35000 hours), applied to B6, where the Functional Unit application considers the lumen output (Olum) and reference service lifetime (RSL) of the product to estimate the final environmental impact. The scaled impact (SIpep) is presented in Table A4.

$$GSF = \frac{FU_{pep}}{FU_p} = \frac{1,000}{O_{lum}} * \frac{35,000}{RSL}$$

3. Calculate the GWP scaling factor (PGSF), by multiplying the PSF by the GSF.

$$PGSF = PSF * GSF$$

4. Calculate the Total Scaling factor by multiplying the PSF by the control scaling factor (CSF), where the CSF is determined according the relevant control factor scenario (e.g. if the luminaire has a presence detection system), as presented in Table A1.

$$TSF = PGSF * CSF$$





Table A3: Light management functions (PEP EcoPassport aligned)

| Scenario | Abbrev. | CSF |
|--|---------|------|
| No control | NC | 1 |
| Daylight dependency factor | DD | 0.75 |
| Presence sensing | PS | 0.75 |
| Daylight dependency and presence sensing | DD+PS | 0.55 |

5. Lastly, the GWP of the base variant is then scaled by the TSF.

As described in the EPD, calculations are made based on dataset describing electricity available on the low voltage level in Europe for year 2022 (source Ecoinvent 3.8 database). This value should be adjusted depending on specific project requirements. Presented controls factors and functional unit conversion values are based on the PEP EcoPassport PSR for luminaries (PSR-0014-ed2.0-EN-2023 07 13). Please refer to this publication or contact Modular directly for more information.

Table A4 Scale impact per scaling factor (PEP EcoPassport aligned)

| Configuration | Flux [lm] | Power [W] | Efficacy | PSF | | Total Scalin | g Factor (TSF) | | Scaled Im | bacts (GWP1 | LOO B6 - kg | CO2eq.) |
|---|-------------|-----------|----------|-------|-------|--------------|----------------|-------|-----------|-------------|-------------|---------|
| Configuration | Flux [IIII] | Power[w] | [lm/W] | PSF | NC | DD | PS | DD+PS | NC | DD | PS | DD+PS |
| Chival Wall Up/Down 292 2x LED 2700K Trailing Edge DI Grey White Structure | 713.0 | 11.6 | 61.5 | 1.0 | 0.982 | 0.736 | 0.736 | 0.54 | 225.9 | 169.3 | 169.3 | 124.2 |
| Chival Wall Up/Down 292 2x LED 3000K Trailing Edge DI Grey White Structure | 713.0 | 11.6 | 61.5 | 1.0 | 0.982 | 0.736 | 0.736 | 0.54 | 225.9 | 169.3 | 169.3 | 124.2 |
| Chival Wall Up/Down 292 2x LED 1800-3000K WD Trailing Edge DI Grey White Structure | 482.0 | 10.6 | 45.5 | 0.914 | 1.327 | 0.995 | 0.995 | 0.73 | 305.2 | 228.8 | 228.8 | 167.9 |
| Chival Wall Up/Down 292 2x LED 2700K DALI/Push-Dim DI Grey White Structure | 713.0 | 11.6 | 61.5 | 1.0 | 0.982 | 0.736 | 0.736 | 0.54 | 225.9 | 169.3 | 169.3 | 124.2 |
| Chival Wall Up/Down 292 2x LED 3000K DALI/Push-Dim DI Grey White Structure | 713.0 | 11.6 | 61.5 | 1.0 | 0.982 | 0.736 | 0.736 | 0.54 | 225.9 | 169.3 | 169.3 | 124.2 |
| Chival Wall Up/Down 292 2x LED 1800-3000K WD DALI/Push-Dim DI Grey White Structure | 482.0 | 10.6 | 45.5 | 0.914 | 1.327 | 0.995 | 0.995 | 0.73 | 305.2 | 228.8 | 228.8 | 167.9 |

* Note that if the product is non-dimmable, only the values for "NC (No Control)" are valid; if the driver type is PSU, only the values for "NC (No Control)" and "PS (presence sensing)" for are valid.

13





