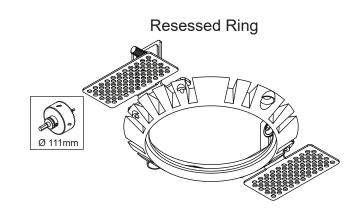
Wink 82 LED GE - Asy Wink 82 LED

14200XXX_B1_ 14201XXX_B1_14202XXX-B1

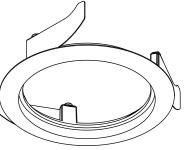


OR

Wink Flange

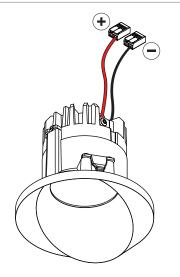


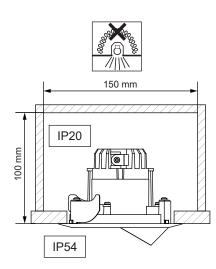
Ø 98mm



ELECTRICAL SPECS LED-FIXTURE			
Drive Current (mA)	Forward Voltage		Power
	min (Vf)	max (Vf)	(W)
350	13,2	15,0	5,0
500	13,7	15,4	7,2
• RED		BLACK	
-			

For serial connection, respect polarity! Not suited for connection to mains voltage. Combine with a Modular LED-driver.









A discharge of static electricity may damage sensitive components. Always be properly grounded when touching leads or circuitry inside the luminaire. Use a wrist strap connected by a ground cord to the housing. Avoid touching the light sources with bare hands.

DRIVERS & ACCESSORIES

For latest version of driver matrix and available accessories check www.supermodular.com or connect with your sales contact.

