

Project			
Туре			
Contact			

Minude Track 48V Adjustable 1.8



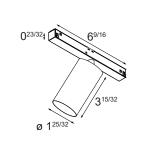
Bare and minimalistic, it's all in the twist. Our new miniature spot is an extremely simple cylinder-shaped light fixture with a lot to show. Endless applications, a variety of rich colors, phenomenal yogic flexibility. A deep-recessed light source for a glare-free light effect. To express a refined and minimalistic look & feel on walls or low ceiling executions, or to add on, as a stylish companion on our Pista track system. This little spot will make a big impression.



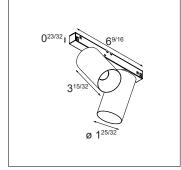
Minude Track 48V Adjustable 1.8

Luminaire Specifications

- For use with Pista 48V track systems
- Aperture: 1.7"
- Adjustability: 360° x 90°
- Body material: aluminum
- Body finish: powder coat, anodisation or chrome plating Stem is always black ٠
- •
- Upon insertion, fixtures attach magnetically to the track ٠
- Fixtures can be moved in the track by sliding
- Force to remove from track: 13.5lbs







Minude Track 48V Adjustable 1.8 2x

Finish Information





Black Structure (BLS) Chrome Plating (Glossy) Powder Coat (Matte)

White Structure (WHS) Powder Coat (Matte)



Bronze (BRBA) Anodised (Brushed)





Anodised (Brushed)

Pista Track Compatibility

	Surface Track	Suspended Up / Down Track		Recessed Flanged	Recessed Trimless	
	Suspended Track	Up Portion	Down Portion	Track	Track	
Minude Track 48V Adjustable 1.8 1x	C		0	0	0	
Minude Track 48V Adjustable 1.8 2x	Û		0	0	0	

See separate track datasheets for track information and accessories

Ordering Information

MINUD-T48-A-1.8	-	-	М	- DY	-	-
Minude Track 48V Adjustable 1.8	1X 1 Lamp	27 2700K	M Medium (29°)	DY Dry Location	0101 0-10V	BLCR Black Chrome
	2X 2 Lamp	30 3000K			D DALI	BLS Black Structure
		35 3500K				WHS White Structure
						BLBA Black Brushed
						BRBA Bronze Brushed
						CHBA Champagne Brushed
						SBBA Silver Bronze Brushed



Minude Track 48V Adjustable 1.8

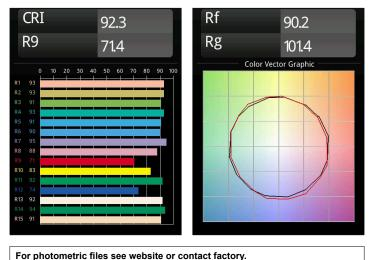
3 of 3

Performance Specifications (per luminaire)

	1x	2x
Weight	0.5lbs	0.9lbs
Adjustability	360° x 90°	360° x 90°
Location	dry	dry
CRI*	92, R9: 71	92, R9: 71
Lifetime	L80 B20 @ 50.000 hrs L80 B20 @ 50.00	
UGR	see website	see website

Electrical (typical)

Lamp Units	Dim Type	Input Voltage	Connected Load	Dim Level***
1x Fixed CCT	0-10V	48VDC	11.0W	1%
1x Fixed CCT	DALI**	48VDC	11.0W	1%
2x Fixed CCT	0-10V	48VDC	19.5W	1%
2x Fixed CCT	DALI**	48VDC	19.5W	1%



* CRI & TM-30 Value for 3000K

** Compatible with Casambi Wireless Pista Module. See track datasheets for more details

*** Consult the factory for dimmer compatibility

Output Specifications (per head)

Reference Delivered Lumens	ССТ	Optics	Finish
610 (ref. 3000K, WHS)	2700K (0.98) 3000K (1.00) 3500K (1.06)	M (1.00)	BLCR (0.97) BLS (0.97) WHS (1.00) BLBA (0.98) BRBA (0.99) CHBA (1.01) SBBA (1.00)

Multipliers are indicated between brackets: ()

Example calculation, to determine typical output for 2700K, Medium, Black Structure: 610 x (0.98) x (1.00) x (0.97) = 579 lumens

Listings and Certifications

Classified: cULusDry locations



Warranty

Visit https://www.supermodular.com/en-us/warranty