

Project
Туре
Contact



Smart Cake is part of the Smart family. This family's styling is based on our most popular iconic designs. Its gently sloping sides ensure a soft distribution of light.

With an outer diameter of 4.5" and an aperture of 4.5 inches (fixed version) or 3.3 inches (adjustable version), the Smart Cake 4.5 is compact yet powerful. Combined with a tube (cylinder) that is offered in multiple finishes, the beautiful combinations are yours to discover.

# **How to Specify (example) 1. Select Lamp Unit** $\rightarrow$ Page 2 $\int u^{2} \int u^{2} \int u^{2} \int u^{2} \int u^{2} du^{2} du^{2} du^{2}$ Example: SMART-C-R-A-4.5-1X-30F-DP-DE-WHS MART-C-R-A-4.5-1X-30F-DP-DE-WHS Mart Cake 4.5, adjustable version, 3000K, flood, damp rated, white structure**2. Select Tube** $<math>\rightarrow$ Page 3 $\int u^{2} \int u^{2} \int u^{2} du^{2} du^{2}$ Example: SMARU-A-S-4.5-1X-DP-01DF-DI-500-WHS

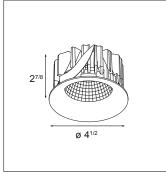
: SMARU-A-S-4.5-1X-DP-010P-DI-500-WHS Tube Surface 4.5, damp rated, 0-10V, ELV & Triac driver included, 500mA, white structure

Example of	rder:
<b>Quantity</b>	ltem
1	SMART-C-R-A-4.5-1X-30F-DP-DE-WHS
1	SMARU-A-S-4.5-1X-DP-010P-DI-500-WHS

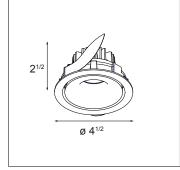


### Lamp Specifications

- Aperture: 4.5" (fix version), 3.3" (adjustable version)
- Adjustability: 0-25° (adjustable version only)
- Trim material: cast aluminum
- Trim finish: powder coat or wet paint
- Must be combined with Tube

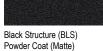


Smart Cake 4.5 (fix version)



Smart Cake Adjustable 4.5 (adjustable version)

#### **Finish Information**





Powder Coat (Matte)

Gold (GOMT) Wet Paint (Matte)

#### Ordering Information

SMART-0	C-R-4.5-1X	-	_	-				]-[		DP	-	DE	-	
SMART-C-R-4.5-1X	Smart Cake 4.5 (fix version)	MG	Microprismatic Glass	27	2700K	F	Flood (41°) <sup>(2)</sup>		DP	Damp Location			BLS	Black Structure
		FG	Frosted Glass <sup>(1)</sup>	30	3000K	м	Medium (25°)						WHS	White Structure
				35	3500K	s	Spot (17°)						GOMT	Gold Matte
				I		I		I			I		l	
5	MART-C-R-A-4.5-1	K		  -				]-[		DP	 ]-[	DE	-	
SMART-C-R-A-4.5-1				   27	2700K	F	Flood (39°)	ן ו י	DP	DP Damp Location	-[ 	DE	 BLS	Black Structure
	K Smart Cake Adjustable				2700K 3000K	F		ן ו י	DP	Damp	-[	DE		

(1) Frosted Glass can only be combined with a Flood beam angle

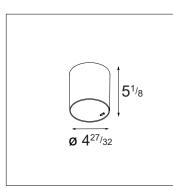
(2) Frosted Glass version: 37°

<sup>(3)</sup> Adjustable version is always provided without a Glass



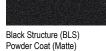
### Tube Specifications

- Tube material: cast aluminum •
- Tube finish: powder coat
- Driver: included in the tube
- Suitable for 1 lamp unit •
- Tube completely covers a 4"x4" octagonal junction box (no covers needed) ٠ • Weight: 2.4lbs



Tube Surface 4.5

#### Finish Information



White Structure (WHS) Powder Coat (Matte)

#### Box Specifications & Ordering Information

Ordering Code	Version	Finish	Input	Output	Dim (6)	Connected Load		
Fix <sup>(4)</sup>								
SMARU-S-4.5-1X-DP-010P-DI-500-BLS	Tube Surface 4.5	Black Structure	120-277VAC (5)	500mA DC	0-10V, ELV & Triac - 1%	19.1W		
SMARU-S-4.5-1X-DP-010P-DI-500-WHS	Tube Surface 4.5	White Structure	120-277VAC (5)	500mA DC	0-10V, ELV & Triac - 1%	19.1W		
Adjustable <sup>(4)</sup>								
SMARU-A-S-4.5-1X-DP-010P-DI-500-BLS	Tube Surface 4.5	Black Structure	120-277VAC (5)	500mA DC	0-10V, ELV & Triac - 1%	10.5W		
SMARU-A-S-4.5-1X-DP-010P-DI-500-WHS	Tube Surface 4.5	White Structure	120-277VAC (5)	500mA DC	0-10V, ELV & Triac - 1%	10.5W		

<sup>(4)</sup> Version must match Lamp version (page 2)
<sup>(5)</sup> Dimming via ELV & Triac only compatible at 120VAC input

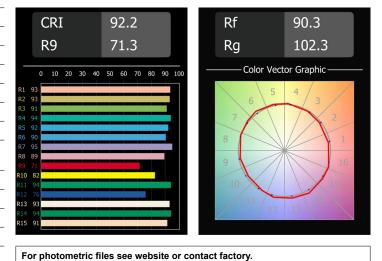
(6) Consult the factory for dimmer compatibility



### Performance Specifications (per lamp unit)

Lamp Unit	Fix	Adjustable
Weight	1.3lbs	1.0lbs
Adjustability	-	0-25°
Location	damp	damp
CRI*	92, R9: 71	92, R9: 71
Lifetime	L80 B20 @ 50.000 hrs	L80 B20 @ 50.000 hrs
UGR	see website	see website

Electrical (typical)	Fix	Adjustable
Drive Current (mA DC)	500	500
Forward Voltage (V)	31.3	14.4
LED Power (W)	15.7	7.2



\* CRI & TM-30 Value for 3000K

### Output Specifications (per lamp unit)

Reference Delivered Lumens	ССТ	Optics	Drive Current	Finish					
Fix									
1594 (ref. 3000K, MG F, 500mA WHS)	2700K (0.95) 3000K (1.00) 3500K (1.07)	MG F (1.00) MG M (1.04) MG S (1.04) FG F (0.91)	500mA (1.00)	BLS (0.87) WHS (1.00) GOMT (0.93)					
Adjustable									
618 (ref. 3000K, F, 500mA WHS)	2700K (0.96) 3000K (1.00) 3500K (1.04)	F (1.00) M (1.06) S (1.13)	500mA (1.00)	BLS (0.75) WHS (1.00) GOMT (0.91)					

Multipliers are indicated between brackets: ( )

Example calculation, to determine typical output for Fix, 2700K, Microprismatic Glass, Medium, 500mA Black Structure: 1594 x (0.95) x (1.04) x (1.00) x (0.87) = 1370 lumens

#### Listings and Certifications

Listed: cULusDamp locations



#### Warranty

Visit https://www.supermodular.com/en-us/warranty/