

Project		
Туре		
Contact		

Overview

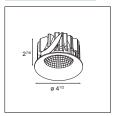


Smart Cake is part of the Smart family. This family's styling is based on our most popular iconic designs. Its gently sloping sides ensure a soft distribution of light.

With an outer diameter of 4.5" and an aperture of 4.5 inches (fixed version) or 3.3 inches (adjustable version), the Smart Cake 4.5 is compact yet powerful. Combined with a suspended tube (cylinder) that is offered in multiple finishes, the beautiful combinations are yours to discover.

How to Specify (example)

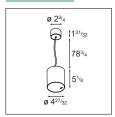
1. Select Lamp Unit → Page 2



Example: SMART-C-R-4.5-1X-MG-30F-DP-DE-WHS

Smart Cake 4.5, fix version, microprismatic glass, 3000K, flood, damp rated, white

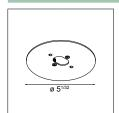
2. Select Tube → Page 3



Example: SMARU-SP-4.5-1X-DP-LE/TE-DI-500-BLS

Tube Suspended 4.5, damp rated, ELV & Triac driver included, 500mA, black structure

3. Select Optional Accessories → Page 4



Example: BP-C-44-SMART-TSS-4.5-BLS

Backplate Cover, for 4"x4" octagonal junction box, Tube Suspended 4.5, black structure

Example order:
Quantity Ite

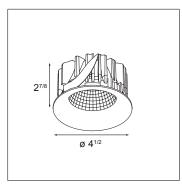
SMART-C-R-4.5-1X-MG-30F-DP-DE-WHS SMARU-SP-4.5-1X-DP-LE/TE-DI-500-BLS

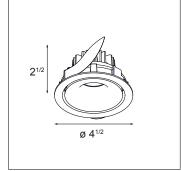
1 BP-C-44-SMART-TSS-4.5-BLS



Lamp Specifications

- Aperture: 4.5" (fix version), 3.3" (adjustable version)
- Adjustability: 0-25° (adjustable version only)
- Trim material: cast aluminum
- Trim finish: powder coat or wet paint
- Must be combined with Tube





Smart Cake 4.5 (fix version)

Smart Cake Adjustable 4.5 (adjustable version)

Finish Information



Black Structure (BLS) Powder Coat (Matte) White Structure (WHS)

Powder Coat (Matte)



Gold (GOMT) Wet Paint (Matte)

Ordering Information

SMART-	C-R-4.5-1X	-		-				-		DP	-	DE			
SMART-C-R-4.5-1X	Smart Cake 4.5 (fix version)	MG	Microprismatic Glass	27	2700K	F	Flood (41°) ⁽²⁾		DP	Damp Location				BLS	Black Structure
		FG	Frosted Glass (1)	30	3000K	М	Medium (25°)							WHS	White Structure
				35	3500K	s	Spot (17°)							GOMT	Gold Matte
						•							,		
								_							
•	SMART-C-R-A-4.5-1X			-				-		DP]-[DE]-		
MART-C-R-A-4.5-1					2700K	 F	Flood (39°)] [DP	DP Damp Location] - [DE]- 	BLS	Black Structure
	X Smart Cake Adjustable 4.				2700K 3000K	F] [DP	Damp	-[DE] -		

⁽¹⁾ Frosted Glass can only be combined with a Flood beam angle

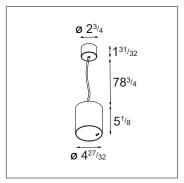
⁽²⁾ Frosted Glass version: 37°

⁽³⁾ Adjustable version is always provided without a Glass



Tube Specifications

- Tube material: cast aluminum
- Tube finish: powder coat
- Canopy material: aluminum
- Canopy finish: powder coat (color matches the color of the tube)
- Cable finish: woven fabric
- Cable color: black
- Cable diameter: 0.3"
- Cable length is field adjustable
- Driver: included in the tube
- Suitable for 1 lamp unit
- Included: plaster finish plate for installation with a 4"x4" octagonal junction box
- Can optionally be combined with Backplate to cover the junction box
- Weight: 3.8lbs



Tube Suspended 4.5

Finish Information



Black Structure (BLS) Powder Coat (Matte) White Structure (WHS) Powder Coat (Matte)

Box Specifications & Ordering Information

Ordering Code	Version	Finish	Input	Output	Dim (5)	Connected Load
Fix ⁽⁴⁾						
SMARU-SP-4.5-1X-DP-LE/TE-DI-500-BLS	Tube Suspended 4.5	Black Structure	120VAC	500mA DC	ELV & Triac - 1%	19.1W
SMARU-SP-4.5-1X-DP-LE/TE-DI-500-WHS	Tube Suspended 4.5	White Structure	120VAC	500mA DC	ELV & Triac - 1%	19.1W
Adjustable (4)						
SMARU-A-SP-4.5-1X-DP-LE/TE-DI-500-BLS	Tube Suspended 4.5	Black Structure	120VAC	500mA DC	ELV & Triac - 1%	10.5W
SMARU-A-SP-4.5-1X-DP-LE/TE-DI-500-WHS	Tube Suspended 4.5	White Structure	120VAC	500mA DC	ELV & Triac - 1%	10.5W

⁽⁴⁾ Version must match Lamp version (page 2)

⁽⁵⁾ Consult the factory for dimmer compatibility



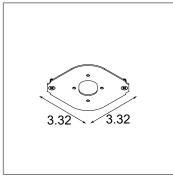
Accessories Specifications

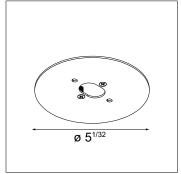
Plaster Finish Plate

- Always included with the Tube
- An additional Plaster Plate can be ordered, to be delivered in advance

Backplate

- Optional
- Covers a 4"x4" octagonal junction box
- Material: stainless steelFinish: powder coatThickness: 0.08"
- Weight: 0.7lbs





Plaster Plate Tube Suspended 4.5

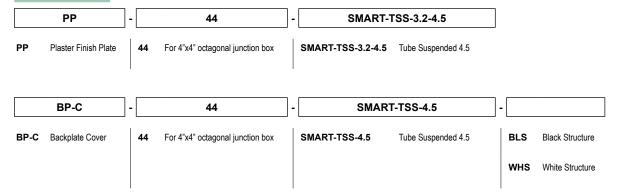
Backplate Tube Suspended 4.5

Finish Information



Black Structure (BLS) Powder Coat (Matte) White Structure (WHS) Powder Coat (Matte)

Ordering Information



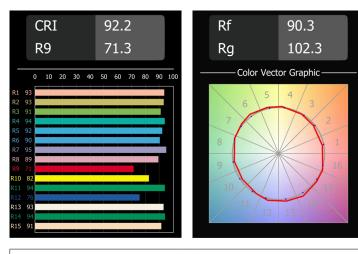


Performance Specifications (per lamp unit)

Fix	Adjustable
1.3lbs	1.0lbs
-	0-25°
damp	damp
92, R9: 71	92, R9: 71
time L80 B20 @ 50.000 hrs	
see website	see website
	1.3lbs - damp 92, R9: 71 L80 B20 @ 50.000 hrs

Electrical (typical)	Fix	Adjustable
Drive Current (mA DC)	500	500
Forward Voltage (V)	31.3	14.4
LED Power (W)	15.7	7.2

^{*} CRI & TM-30 Value for 3000K



For photometric files see website or contact factory.

Output Specifications (per lamp unit)

Reference Delivered Lumens	ССТ	Optics	Drive Current	Finish
Fix				
1594 (ref. 3000K, MG F, 500mA WHS)	2700K (0.95) 3000K (1.00) 3500K (1.07)	MG F (1.00) MG M (1.04) MG S (1.04) FG F (0.91)	500mA (1.00)	BLS (0.87) WHS (1.00) GOMT (0.93)
Adjustable				
618 (ref. 3000K, F, 500mA WHS)	2700K (0.96) 3000K (1.00) 3500K (1.04)	F (1.00) M (1.06) S (1.13)	500mA (1.00)	BLS (0.75) WHS (1.00) GOMT (0.91)

Multipliers are indicated between brackets: ()

Example calculation, to determine typical output for Fix, 2700K, Microprismatic Glass, Medium, 500mA Black Structure: 1594 x (0.95) x (1.04) x (1.00) x (0.87) = 1370 lumens

Listings and Certifications

Listed: cULusDamp locations



Warranty

• Visit https://www.supermodular.com/en-us/warranty/