

Project	
Туре	
Contact	

Overview

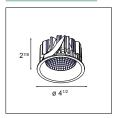


Smart Lotis is the best known fixture within the Smart family. The deeply recessed cone which holds the light source inspired the designers to create a very versatile spot to be combined with multiple accessories.

With an outer diameter of 4.5" and an aperture of 4 inches (fixed version) or 3.1 inches (adjustable version), the Smart Lotis 4.5 is compact yet powerful. Combined with a tube (cylinder) that is offered in multiple finishes, the beautiful combinations are yours to discover.

How to Specify (example)

1. Select Lamp Unit → Page 2

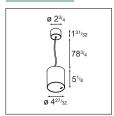


Example:

SMART-L-R-4.5-1X-MG-30F-DP-DE-GOMT

Smart Lotis 4.5, fix version, microprismatic glass, 3000K, flood, damp rated, gold

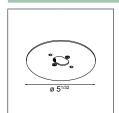
2. Select Tube → Page 3



SMARU-SP-4.5-1X-DP-LE/TE-DI-500-WHS

Tube Suspended 4.5, damp rated, ELV & Triac driver included, 500mA, white structure

3. Select Optional Accessories → Page 4



Example:

BP-C-44-SMART-TSS-4.5-WHS

Backplate Cover, for 4"x4" octagonal junction box, Tube Suspended 4.5, white structure

Example order:

Quantity

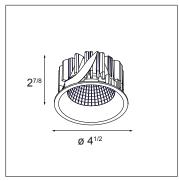
SMART-L-R-4.5-1X-MG-30F-DP-DE-GOMT SMARU-SP-4.5-1X-DP-LE/TE-DI-500-WHS

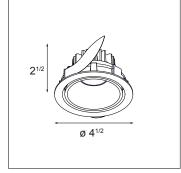
BP-C-44-SMART-TSS-4.5-WHS



Lamp Specifications

- Aperture: 4" (fix version), 3.1" (adjustable version)
- Adjustability: 0-25° (adjustable version only)
- Trim material: cast aluminum
- Trim finish: powder coat or wet paint
- Must be combined with Tube





Smart Lotis 4.5 (fix version)

Smart Lotis Adjustable 4.5 (adjustable version)

Finish Information



Black Structure (BLS) Powder Coat (Matte) White Structure (WHS)

Powder Coat (Matte)

Gold (GOMT) Wet Paint (Matte)

Ordering Information

SMART-L	R-4.5-1X			-				-	DP	-	DE	-	
	Smart Lotis 4.5 (fix version)	MG	Microprismatic Glass	27	2700K	F	Flood (41°) ⁽²⁾	DF	Damp Location			BLS	Black Structure
		FG	Frosted Glass (1)	30	3000K	М	Medium (25°)					WHS	White Structure
				35	3500K	s	Spot (16°)					GOMT	Gold Matte
S	MART-L-R-A-4.5-1X			-					DP	-	DE	-	
6MART-L-R-A-4.5-1X	Smart Lotis Adjustable 4.5 (adjustable version) (3)			27	2700K	F	Flood (39°)	DF	Damp Location			BLS	Black Structure
				30	3000K	М	Medium (25°)					WHS	White Structure
				35	3500K	s	Spot					GOMT	Gold

⁽¹⁾ Frosted Glass can only be combined with a Flood beam angle

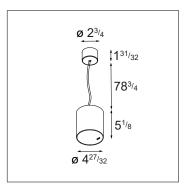
⁽²⁾ Frosted Glass version: 37°

⁽³⁾ Adjustable version is always provided without a Glass



Tube Specifications

- Tube material: cast aluminum
- Tube finish: powder coat
- Canopy material: aluminum
- Canopy finish: powder coat (color matches the color of the tube)
- Cable finish: woven fabric
- Cable color: black
- Cable diameter: 0.3"
- Cable length is field adjustable
- Driver: included in the tube
- Suitable for 1 lamp unit
- Included: plaster finish plate for installation with a 4"x4" octagonal junction box
- Can optionally be combined with Backplate to cover the junction box
- Weight: 3.8lbs



Tube Suspended 4.5

Finish Information



Black Structure (BLS) Powder Coat (Matte) White Structure (WHS) Powder Coat (Matte)

Box Specifications & Ordering Information

Ordering Code	Version	Finish	Input	Output	Dim (5)	Connected Load
Fix ⁽⁴⁾						
SMARU-SP-4.5-1X-DP-LE/TE-DI-500-BLS	Tube Suspended 4.5	Black Structure	120VAC	500mA DC	ELV & Triac - 1%	19.1W
SMARU-SP-4.5-1X-DP-LE/TE-DI-500-WHS	Tube Suspended 4.5	White Structure	120VAC	500mA DC	ELV & Triac - 1%	19.1W
Adjustable (4)						
SMARU-A-SP-4.5-1X-DP-LE/TE-DI-500-BLS	Tube Suspended 4.5	Black Structure	120VAC	500mA DC	ELV & Triac - 1%	10.5W
SMARU-A-SP-4.5-1X-DP-LE/TE-DI-500-WHS	Tube Suspended 4.5	White Structure	120VAC	500mA DC	ELV & Triac - 1%	10.5W

⁽⁴⁾ Version must match Lamp version (page 2)

⁽⁵⁾ Consult the factory for dimmer compatibility



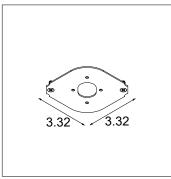
Accessories Specifications

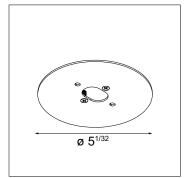
Plaster Finish Plate

- Always included with the Tube
- An additional Plaster Plate can be ordered, to be delivered in advance

Backplate

- Optional
- Covers a 4"x4" octagonal junction box
- Material: stainless steelFinish: powder coatThickness: 0.08"
- Weight: 0.7lbs





Plaster Plate Tube Suspended 4.5

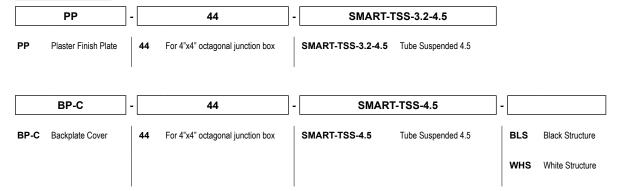
Backplate Tube Suspended 4.5

Finish Information



Black Structure (BLS) Powder Coat (Matte) White Structure (WHS) Powder Coat (Matte)

Ordering Information



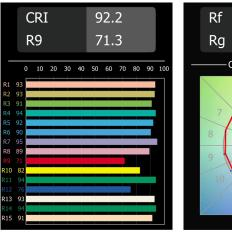


Performance Specifications (per lamp unit)

Lamp Unit	Fix	Adjustable
Weight	1.3lbs	1.0lbs
Adjustability	-	0-25°
Location	damp	damp
CRI*	92, R9: 71	92, R9: 71
Lifetime	L80 B20 @ 50.000 hrs	L80 B20 @ 50.000 hrs
UGR	see website	see website

Electrical (typical)	Fix	Adjustable
Drive Current (mA DC)	500	500
Forward Voltage (V)	31.3	14.4
LED Power (W)	15.7	7.2

^{*} CRI & TM-30 Value for 3000K





For photometric files see website or contact factory.

Output Specifications (per lamp unit)

Reference Delivered Lumens	ССТ	Optics	Drive Current	Finish				
Fix								
1712 (ref. 3000K, MG F, 500mA WHS)	2700K (0.95) 3000K (1.00) 3500K (1.07)	MG F (1.00) MG M (1.03) MG S (1.03) FG F (0.90)	500mA (1.00)	BLS (0.94) WHS (1.00) GOMT (0.97)				
Adjustable								
749 (ref. 3000K, F, 500mA WHS)	2700K (0.96) 3000K (1.00) 3500K (1.04)	F (1.00) M (1.03) S (1.02)	500mA (1.00)	BLS (0.90) WHS (1.00) GOMT (0.94)				

Multipliers are indicated between brackets: ()

Example calculation, to determine typical output for Fix, 2700K, Microprismatic Glass, Medium, 500mA Black Structure: 1712 x (0.95) x (1.03) x (1.00) x (0.94) = 1574 lumens

Listings and Certifications

- Listed: cULus
- Damp locations



Warranty

• Visit https://www.supermodular.com/en-us/warranty/