

Project	
Туре	
Contact	

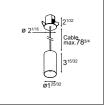
Minude Suspended 1.8

Overview



How to Specify (example)

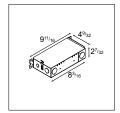




Example: MINUD-SP-1.8-1X-30M-DP-DE-SBBA

Minude Suspended 1.8, 3000K, medium, damp rated, silver bronze brushed

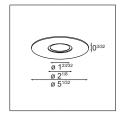
3. Select Remote Driver → Page 3



Example: NON-IC-RD-DP-010P-350-8

Remote Driver, NON-IC rated, damp rated, 0-10V, ELV & Triac, 350mA, 8W

4. Select Mounting Accessory (optional) → Page 4



Example: BP-C-44-SMART-TSS-1.9-MINUDE-BLS

Backplate Cover, for 4"x4" octagonal junction box, Minude Suspended 1.8, black structure

Adding a touch of minimalistic elegance is easy when you have Minude Suspended. A small cylinder, a deep-recessed light source, a long list of anodized colors. Create intimate zones in

your space with one or many Minudes Suspended hanging above a favorite corner or kitchen island.

Example order:

Quantity

MINUD-SP-1.8-1X-30M-DP-DE-SBBA

NON-IC-RD-DP-010P-350-8

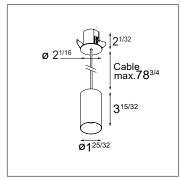
1 BP-C-44-SMART-TSS-1.9-MINUDE-BLS

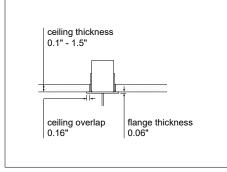


Minude Suspended 1.8

Luminaire Specifications

- Aperture: 1.7"
- Ceiling cutout: Ø1 3/4"
- Body material: aluminum
- Body finish: powder coat, anodisation or chrome plating
- Canopy material: steel
- Canopy finish: black powder coat, unless white is selected (then it is white powder coat)
- Cable diameter: 0.14"
- Cable color: black
- Cable length: 78.7" (can be field adjusted)
- Driver: not included in the body
 Must be combined with remote driver (specify on page 3)
- Included: connection box for installation without junction box
- Included: plaster finish plate for installation with a 4"x4" octagonal junction box
- Can optionally be combined with Backplate to cover the junction box (specify on page 4)






Minude Suspended 1.8

Flange Information

Finish Information







Black Structure (BLS) Powder Coat (Matte)



White Structure (WHS) Powder Coat (Matte)



Black (BLBA) Anodised (Brushed)



Bronze (BRBA) Anodised (Brushed)



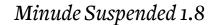
Champagne (CHBA) Anodised (Brushed)



Silver Bronze (SBBA) Anodised (Brushed)

Ordering Information

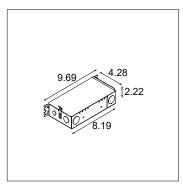
MINUI	D-SP-1.8-1X	-			M	-	DP	-	DE	-	
MINUD-SP-1.8-1X	Minude Suspended 1.8	27	2700K	М	Medium (29°)	DP	Damp Location			BLCR	Black Chrome
		30	3000K							BLS	Black Structure
		35	3500K							WHS	White Structure
										BLBA	Black Brushed
										BRBA	Bronze Brushed
										СНВА	Champagne Brushed
										SBBA	Silver Bronze Brushed





Remote Driver Specifications

- Material: sheet metal (galvanized steel)
- Class 2 constant current power supply
- Multiple lamp units can be connected in series to a single driver
- Box can be bottom, side or t-bar mounted
- 4 knockout holes for line voltage conduit or cable connection 4 knockout holes for low-voltage conduit or cable connection
- May be placed up to 50ft away using 16AWG wire
- Suitable for damp locations



Remote Driver


Remote Driver Specifications & Ordering Information

					Drive		r Loc	catio	n	Lamp Units (3)
Ordering Code	Version	Input	Output	Dim ⁽²⁾	Recessed IC	Recessed Non-IC	Surface	Cabinet	Under Cabinet	Fixed CCT
IC-RD-DP-0101-EL-350-30	Remote Driver	120-277VAC	350mA	0-10V - 1%	۵		۵	٥	0	1 - 3
NON-IC-RD-DP-010P-350-8	Remote Driver	120-277VAC (1)	350mA	0-10V, ELV & Triac - 1%		٥	۵	۵	0	1
NON-IC-RD-DP-010P-350-14	Remote Driver	120-277VAC (1)	350mA	0-10V, ELV & Triac - 1%		۵	٥	٥	0	2
IC-RD-DP-0101-EL-500-30	Remote Driver	120-277VAC	500mA	0-10V - 1%	٥		۵	۵	0	1 - 2
IC-RD-DP-TE1-500-12	Remote Driver	120VAC	500mA	ELV & Triac - 1%	۵		۵	۵	0	1
IC-RD-DP-TE1-500-20	Remote Driver	120VAC	500mA	ELV & Triac - 1%	۵		٥	٥	0	2
NON-IC-RD-DP-010P-500-21	Remote Driver	120-277VAC (1)	500mA	0-10V, ELV & Triac - 1%		0	0	۵	٥	2

 $^{^{\}mbox{\scriptsize (1)}}$ Dimming via ELV & Triac only compatible at 120VAC input

Consult the factory for dimmer compatibility

Minimum & maximum amount of compatible lamp units, multiple lamp units must be connected in series to a single driver





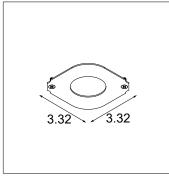
Accessories Specifications

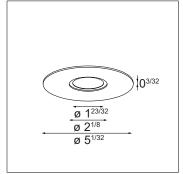
Plaster Finish Plate

- Always included with the luminaire
- An additional Plaster Plate can be ordered, to be delivered in advance

Backplate

- Optional
- Covers a 4"x4" octagonal junction box
- Material: stainless steelFinish: powder coatThickness: 0.08"
- Weight: 0.7lbs





Plaster Plate Minude Suspended 1.8

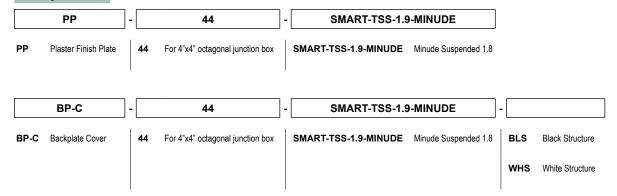
Backplate Minude Suspended 1.8

Finish Information



Black Structure (BLS) Powder Coat (Matte) White Structure (WHS) Powder Coat (Matte)

Ordering Information





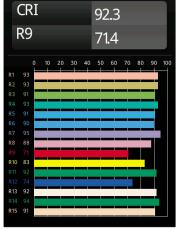
Minude Suspended 1.8

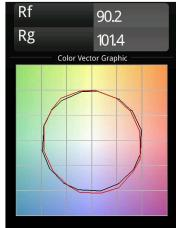
Performance Specifications

	Fixed CCT
Weight	0.6lbs
Cut-Out Size	Ø1 3/4"
Location	damp
CRI*	92, R9: 71
Lifetime	L80 B20 @ 50.000 hrs
UGR	see website

Electrical (typical)	Fixed C	ССТ
Drive Current (mA DC)	350	500
Forward Voltage (V)	16.4	16.9
LED Power (W)	5.7	8.5

^{*} CRI & TM-30 Value for 3000K





For photometric files see website or contact factory.

Output Specifications

Reference Delivered Lumens	ССТ	Optics	Drive Current	Finish
610 (ref. 3000K, M, 500mA, WHS)	2700K (0.98) 3000K (1.00) 3500K (1.06)	M (1.00)	350mA (0.74) 500mA (1.00)	BLCR (0.97) BLS (0.97) WHS (1.00) BLBA (0.98) BRBA (0.99) CHBA (1.01) SBBA (1.00)

Multipliers are indicated between brackets: ()

Example calculation, to determine typical output for 2700K, Medium, 350mA, Black Structure: 610 x (0.98) x (1.00) x (0.74) x (0.97) = 429 lumens

Listings and Certifications

• Listed: cULus





Warranty

• Visit https://www.supermodular.com/en-us/warranty/